



















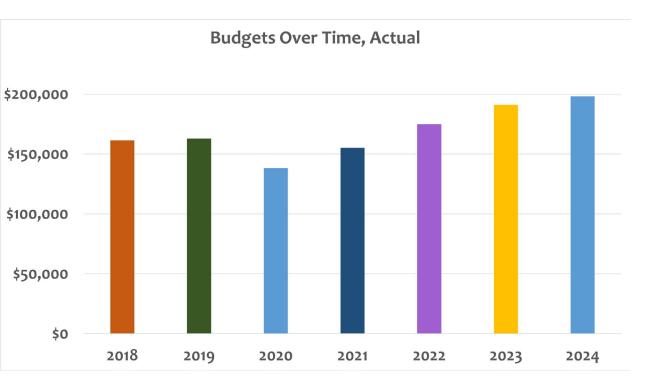


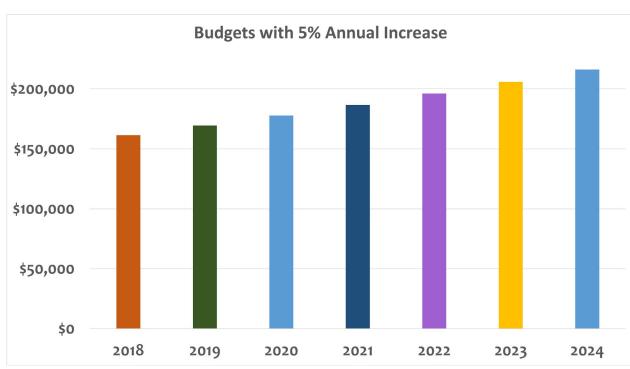


2020 2023



Actual versus Projected Budgets





2024 proposed budget:

\$198K

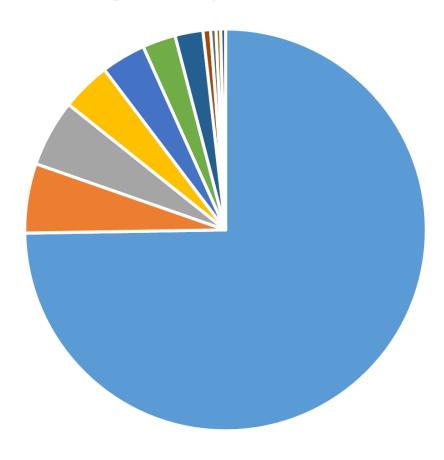
Projected budget based on 5% annual growth:

\$216K



- **Building \$11,000**
- Utilities \$10,600
- Insurance \$7,800
- Dues \$7,050
- Admin \$5,250
- Worship \$4,425
- Justice \$1,200
- Members \$850
- RE \$750
- Office \$750

Budgeted Expenses - \$198K





Proposed Staffing Changes











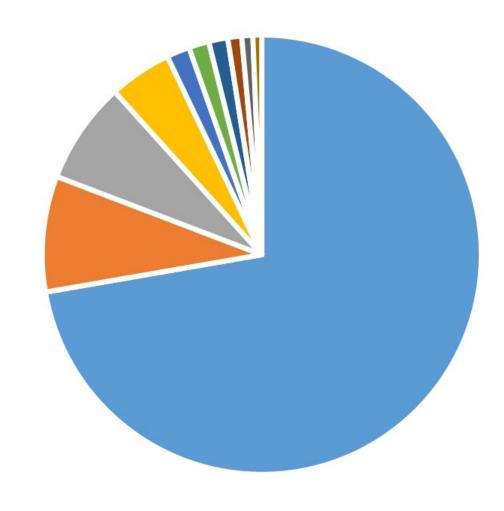
- Rev. Dr. Monica returning to Affiliated Community Minister status (no longer paid position)
- Community Worship Director position expanded to include additional Sunday services
- All staff to be brought to UUA recommended compensation

- Provide additional funding for guest ministers, worship leaders
- Rev. Erik to receive periodic sabbatical time for graduate school
- Additional staff time budgeted for non-planned member weddings and memorial services



Budgeted Staff Compensation - \$147K

- Musician \$12,456
- **Admin \$11,070**
- Worship Dir. \$6,788
- Member Services \$2,500
- Building \$2,200
- Child Care \$2,065
- Guest Mins. \$1,500
- Snow \$1,200
- Custodial \$960

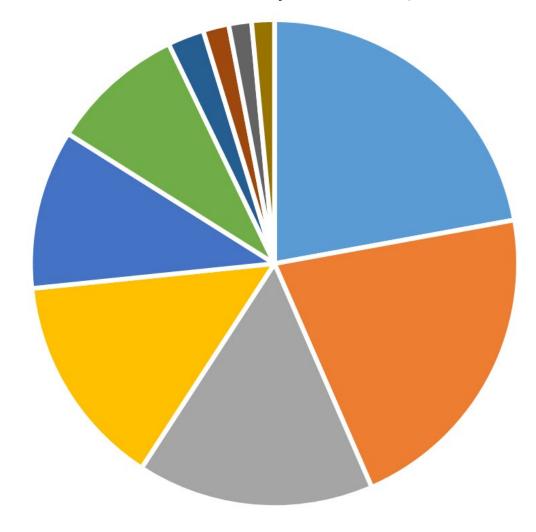




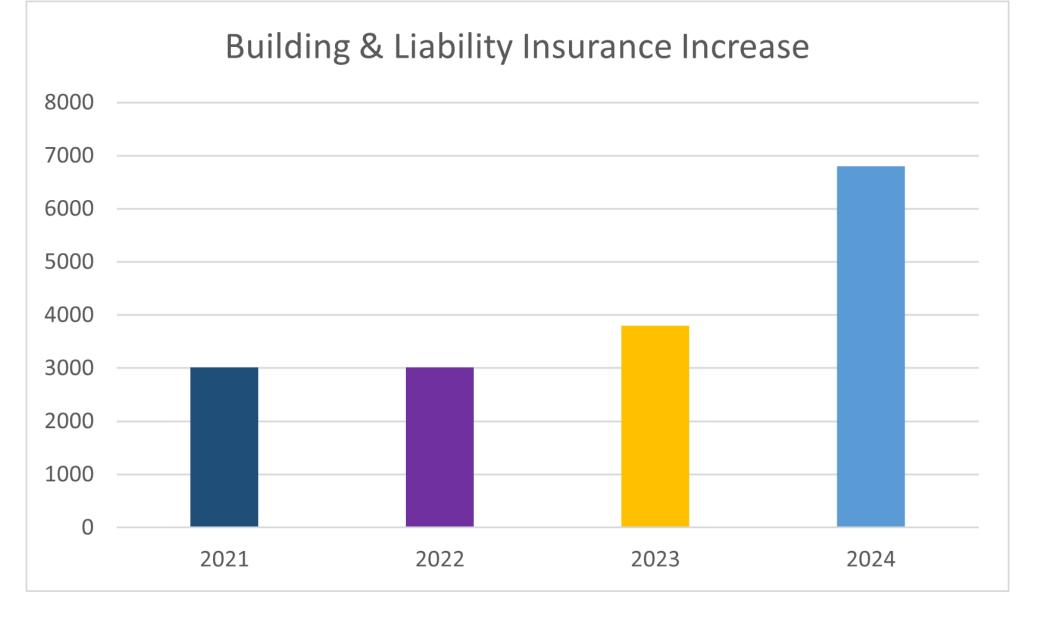


- Utilities \$10,600
- Insurance \$7,800
- **Dues \$7,050**
- **Admin** \$5,250
- Worship \$4,425
- Justice \$1,200
- Members \$850
- RE \$750
- Office \$750


Non-Staff Expenses - \$51K









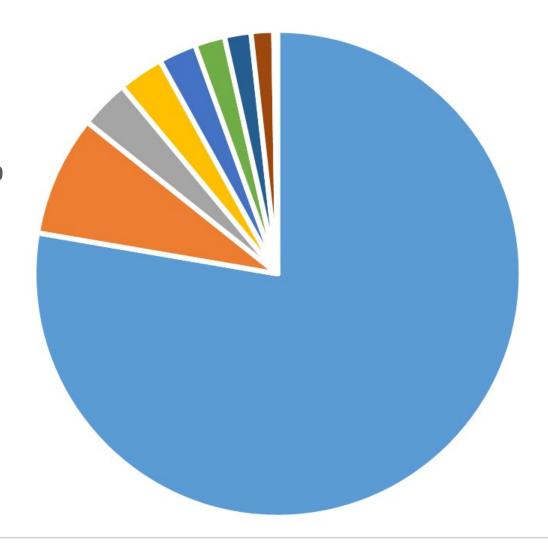




Budgeted Income - \$198K

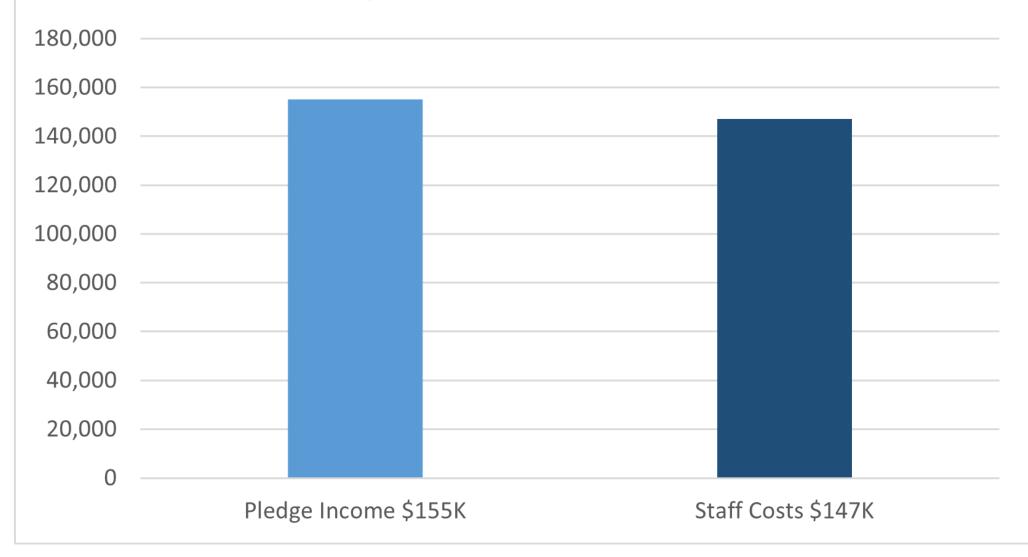


- **Scrip** \$6,500
- New Members \$6,000
- **■** Donations \$5,000
- Building Use \$4,000
- Services \$3,500
- Fundraising \$3,000
- **■** Concert \$500





Pledge Income vs. Staff Costs





UUA Recommended Giving Guide

Annual Income	Beginner		Supporter		Deepening		Visionary
	2%	5%	6%	7%	8%	10%	12%
\$10,000	\$200	\$500	\$600	\$700	\$800	\$1,000	\$1,200
\$20,000	\$400	\$1,000	\$1,200	\$1,400	\$1,600	\$2,000	\$2,400
\$30,000	\$600	\$1,500	\$1,800	\$2,100	\$2,400	\$3,000	\$3,600
\$40,000	\$800	\$2,000	\$2,400	\$2,800	\$3,200	\$4,000	\$4,800
\$50,000	\$1,000	\$2,500	\$3,000	\$3,500	\$4,000	\$5,000	\$6,000
\$60,000	\$1,000	\$2,500	\$3,000	\$3,500	\$4,000	\$5,000	\$6,000
\$75,000	\$1,500	\$3,750	\$4,500	\$5,250	\$6,000	\$7,500	\$9,000
\$100,000	\$2,000	\$5,000	\$6,000	\$7,000	\$8,000	\$10,000	\$12,000
\$150,000	\$3,000	\$7,500	\$9,000	\$10,500	\$12,000	\$15,000	\$18,000
\$200,000	\$4,000	\$10,000	\$12,000	\$14,000	\$16,000	\$20,000	\$24,000

Pledge Drive Details

2023 Pledge income – actual: \$143,500

2024 Pledge income – proposed: \$155,000

2024 Pledge increase - proposed: \$ 11,500

2024 Percentage increase – proposed: 8%

We are asking all donors who are able to increase their pledges by

5% to 9%

over last year's number.



